

#### Find out about Endsleigh's past

Hello, my name is Louisa. It's 1822 and and I am ten years old. My family and I visited Endsleigh (say 'End-slee') several times a year for holidays. It's much more fun than our even bigger house at Woburn (yawn). My parents were the Duke and Duchess of Bedford (my father was the 6th Duke). My mother, Lady Georgina was from Scotland and the landscape here reminded her of the Scottish hills. My father loved the trees and plants in this quiet valley.



Mum and Dad got Humphry Repton to visit and make beautiful gardens with ponds and trees and waterfalls that would glitter and sparkle. Mr Repton is a very famous designer of gardens but very old when he made these gardens — he came in a wooden wheelchair!

The pretty little buildings were designed by a famous architect called Jeffry Wyatville. The style is called **Picturesque** (say 'picture-resk').



#### Fact:

**Picturesque** is a way of designing gardens and buildings that were pretty as a picture. People wanted to improve nature by putting trees and buildings in just the right place to make a lovely view. You could if you were a Duke or Duchess!

Sometimes trees or ruins could cleverly frame a view – like a painting.

Here at Endsleigh, there was a Dairy Dell with a pond, a pretty shed for six cows, a Dairy and a little cottage built like a Swiss Chalet. The cottage you are staying in is Dairy Dell. It was built around 1815, when I was just three years old. My brothers, sisters and I played hide and seek for hours, took picnics up to the waterfall, and played with our hoops and balls on the grass. The Dairy is a little building above the river that leads into the pond — it's still there so look outside and see if you can spot it.



My mum the Duchess joined in the fun when we played milkmaids in the dairy. We had great fun learning how to milk the cow! Do you know how a cow is milked? Have a look at the picture. Eurgh, pulling on a cow's teats!

We took pails of fresh milk up to the Dairy which was very cool inside. We'd wear our pretty long white aprons and set to work helping the real dairy maid make butter. The dairy had to be cool and dark to keep the milk fresh. The stained glass windows kept the sunlight out but looked very pretty when the sun shone through. You can explore it too!



pond. He'd rock it from side to side and we all laughed so much. Luckily, we didn't tip over! I liked looking at the fish swimming in the pond. Sometimes the water was too cloudy and we couldn't see anything. Once I caught a little fish but it wriggled so much it fell straight back in! Draw us playing on the boat below!

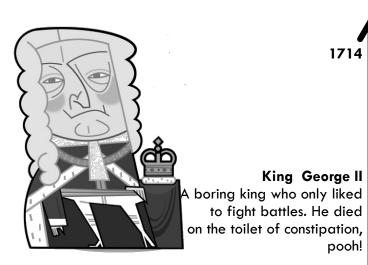
I loved coming to stay here. We had a little boat that my older brother took us out on the

After us, a fishing club took over our house and had lots of fun but ran out of money. The Landmark Trust repaired Pond Cottage and now the big house is a hotel. I hope you enjoy being at Endsleigh just as much as I did. Apart from the trees growing so tall it's hardly changed!

## Unruly Rulers

#### Who were the Georgians?

The Georgians were nobles from Germany. George I was King James I's great grandson. So when Queen Anne died with no heirs George became king. They are called **Georgians** because they are all called George (apart from William – but he wasn't meant to be king anyway!) Their surname was **Hanover** so this time is also called the **Hanoverian** (say 'han-o-ver-ee-an') period.



#### King George I

A king from Germany who couldn't speak much English. He kept his wife in prison for 32 years - how mean!



King George II ■ 1727

to fight battles. He died on the toilet of constipation, pooh!



#### 1760 King George III

A popular king who went mad. He started talking to an oak tree in Windsor thinking it was Frederick the Great! Poor Georgie, he had to stop ruling as he was so mad.



George III's son George IV had to step in and rule as Prince Regent. This was called

the Regency Period.



King George IV

A bad king who ruined all his dads' hard work. He loved to drink, eat and party!

1820



A simple king who wanted to be a sailor but was too stupid to command a ship. He would sometimes offer people a lift in his carriage!





# Meet King George IV – who ruled when Louisa visited Endsleigh



#### Hi Georgie!

#### So when did you become king?

I became King on 29 January 1820 when I was 57.

#### What is your favourite thing to do?

I love to gamble, especially cards. Sometimes it does get me into trouble, especially when I lose.

### What is the naughtiest thing you've ever done?

I only married my wife Caroline so that I could pay off my debts. I didn't even let her come to my coronation!

#### What are you most famous for?

I ruled Britain as Prince Regent while my dad was too mad to rule. I named Regent Street in London after myself.



#### What does Pond Cottage look like?

Can you walk all the way around it?

Can you use any of these words to describe the building? Draw a circle around the ones that do.

What do you like most about Pond Cottage?

What do you like most about I one Conages

Castle Tall

Pretty Industrial


Stone Brick

Symmetrical Home

Square Elegant

Friendly Low

Two famous men helped my mum and dad make their dream holiday home in the early 1800s. They used the River Tamar running through Endsleigh to inspire them.




Jeffry Wyatville was an architect (say 'ark-i-tekt'). Architects design buildings. He loved designing pretty **rustic** cottages to make a landscape or garden more beautiful. Pond Cottage was built for the dairymaid and her cows. She worked in the Dairy.



**Rustic** means something made to be simple, as if it's in the country.

**Loggia** (say 'loh-jee-uh'). A covered room, open on one side, usually with columns.




Humphry Repton designed gardens and landscapes and sometimes drew garden buildings too. Jeffry and Humphry worked together to make Endsleigh Picturesque: Jeffry designed Pond Cottage, and the Dairy was Humphry's idea.

Pond Cottage is long and low with a **rustic loggia** in the middle. There was room for 6 cows here. It must have been very smelly! The porch was also rustic in style. What are the columns made of?



Buildings are quite easy to draw. They are usually made up from lots of geometric shapes, like squares, triangles and circles. Have a go at drawing the front of Pond Cottage or the Dairy.

<u>Please tell an adult where you are going so they don't worry about where you are and take care not to go too close to the pond!</u> Don't worry if you make a mess of your drawing, just use the other side.





## What is Pond Cottage built from?

Stone is the solid foundation of the earth. It exists as huge mountains, rocks, stones or small pebbles washed smooth by water. There are lots of different types of stone, with different colours and textures. Some are better to build with than others. Pond Cottage was built from rubble stone which were broken or uneven stones.

#### Fact:

Some buildings were built from stone that was dug out of the ground when farmers ploughed the fields, other buildings were made from stone that was quarried and cut into neat shapes and sizes. There are still many stone quarries around the country today, where people get stone out of the ground.

Stone houses were once cheaper to build than brick ones. Once we could transport bricks up and down the country on the canals and railways, brick buildings become cheaper and more popular.



Pond Cottage was built when stone was still taken out of the ground by hand. Today, a quarry is a place where stone is blasted out of the ground with explosives! The one in the picture shows what quarries look like now.

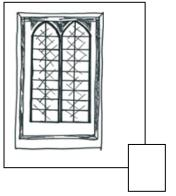


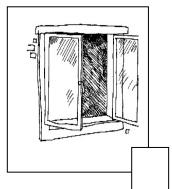
People who work with stone are called stonemasons. They build walls, carve the stone into shapes or add patterns to its surface. They use a mallet and special tools called chisels to shape the stone. The picture on the left shows a stonemason hard at work.

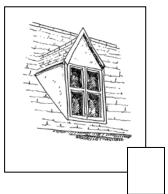




The size and shape of windows tells you a lot about the age and style of the building. What type of windows does Pond Cottage have?







Pointed or Gothic

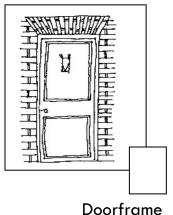
Casement (it opens)


Dormer or attic (in the roof)


Fact:

Have you seen that in some very old buildings the windows don't open? Imagine how hot it got in the summer! When the casement window was invented it was the first type of window to open.

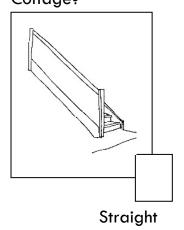
Entrances can be grand or simple. What is the front door of Pond Cottage like?

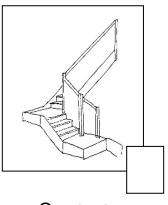


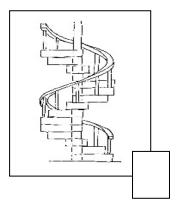




There are many different styles of staircases. Which style is closest to the staircase at Pond Cottage?







Quarter turn

Spiral



#### Discover more about Endsleigh

The Endsleigh estate was built about 200 years ago. In that time, many things have changed around the estate. Follow this Quest to discover more about it. Remember to take a grown up with you as steps may be slippery!

Can you	find	the	cow	shed	?
---------	------	-----	-----	------	---


How many cows could stay here?

How many tree columns can you see?

#### Can you find these?

Tick the box if you do!





#### Can you find the Dairy?

. . . . . . . . . . . . . . . . . .

Walk around the building. How many sides does it

have? The shape is called an **octagon** (say 'ok-tuh-gon') that means it has 8 sides and 8 angles.





What is the roofing material called? ...... (Clue – it's made from reeds)

#### Fact:

**Reeds** are the straight stalk of a type of plant like grass that grows in a marsh. It is ideal to make a thatched roof as it repels water and keeps the room below dry.

#### Can you find the keystone?

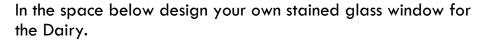
A keystone is the central stone of an arch. It is the last stone to be put in when building an archway, locking all the other stones into position.





#### Can you find this piece of stained glass?

Stained glass windows are made by using small pieces of coloured glass arranged together to form patterns or pictures. The glass is held together by strips of lead that are fixed into the main glass frame.





Make your way to the cascade (that's another word for waterfall) past the huge Gunnera plants (they have massive leaves) to the bridge. Repton designed the bridge to look Chinese and planted Chinese plants around it.

The tall green plant that looks like long sticks is called Bamboo. Pandas love to eat it!





#### Trees at Endsleigh

Today Endsleigh is well known for its **arboretum.** It has lots of "champion trees". These are trees that have grown really tall and thick.

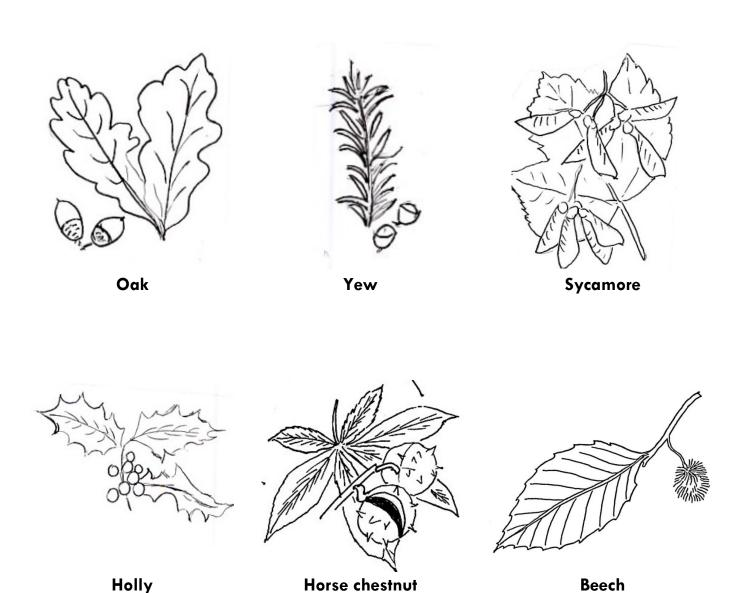
Can you find these trees growing around Endsleigh?

Colour in each one as you spot it, and give it a tick.

You might press some leaves for your Keepsake Envelope

#### Fact:

**Arboretum** (say ahr-buh-ree-tuh m) is a garden that's mostly trees. Did you know that the Latin word for tree is arbor? Latin is an old language used by the Romans.

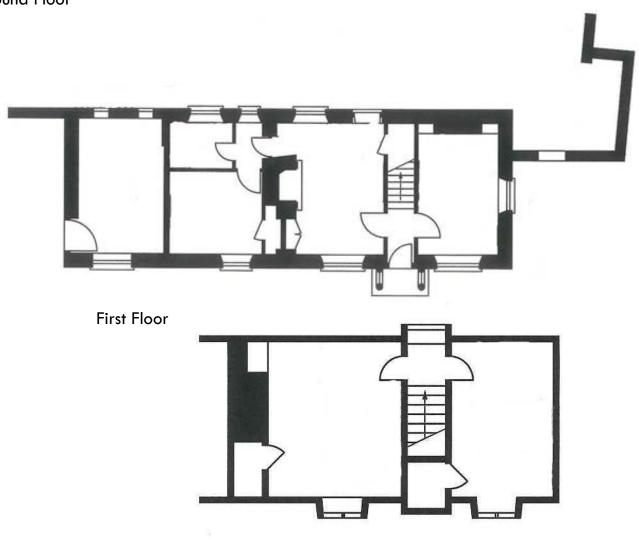




#### Living in Pond Cottage

The floorplan of a building is a map of the rooms. Pond Cottage has two floors. The plans below show you the shape of each room on the ground floor. Take a walk around each room. Can you identify the rooms and write on the plan how they are used today?

**Ground Floor** 



We use these symbols to show where beds, tables and bathrooms are. Add the symbols on to the floorplans to show where the furniture is.



Bed

Rectangular (or a round) table

**Bathroom** 

Cooker

Sofa

Kitchen sink



Can you find an example of each of these things inside Pond Cottage. Describe, or draw the object when you find it.

Your favourite chair  Draw the pattern of a rug on the floor	The fireplace (is it an open fire or does it have a stove?)
	In the box below, draw the view from your bedroom window. What can you see in the distance? Are there any animals in the fields or any trees that look very old and interesting? What else do you see?



#### Lady Louisa's Word Search

Now have a go at the word search. Think about different parts of the building and what might have been here when Lady Louisa lived here. The words to find are at the bottom of the page.

W	Υ	Α	T	V	I	L	L	E	K	U	D
E	D	Α	С	S	Α	С	S	С	Р	Н	Α
Α	S	L	T	М	Α	U	Χ	Α	0	G	I
М	F	Р	W	0	0	D	S	L	Ν	1	R
Α	K	0	Ν	Н	U	Q	0	Р	D	U	Υ
Е	T	R	Е	С	S	T	R	Е	Α	М	D
R	F	С	L	0	T	T	0	R	G	В	Е
T	1	Н	I	В	E	Ν	T	I	J	R	L
S	S	Е	Н	С	U	D	T	F	K	I	L
K	Н	I	S	I	Α	С	E	G	W	D	Е
Н	Р	Α	0	T	С	0	T	T	Α	G	Е
L	L	E	Н	S	L	٧	Α	L	L	Ε	Υ
Α	Ν	Ν	0	U	Y	Ε	Ν	М	1	Н	С
D	Е	R	Μ	R	Е	Р	T	0	Ν	L	L

RUSTIC **WYATVILLE** DUKE CHIMNEY PORCH **DAIRY DELL** SHELL FIREPLACE **COTTAGE** BRIDGE **ICEHOUSE VALLEY REPTON CASCADE GROTTO** STREAM WOODS **POND DUCHESS** FISH

How many of these words did you find? Put your score in the box.





### Can you answer these questions correctly?

1. What	is the name of th	ne river at Endsleigh?		
	Evenlode	Thames	Tamar	Plym
2. Which	of the following	g do you <u>not</u> find at Po	ond Cottage?	
	Beams	Moat	Tiles	Stone
3. What	would <u>not</u> live in	n the pond here?		
	Shark	Trout	Tadpole	Newt
4. Which	n of the foods be	low is <u>not</u> made from (	cow's milk?	
	Butter	Rice	Cheese	Yoghurt
5. What	do Pandas eat?			
Нс	amburgers	Sushi	Bamboo	Steak
6. What	is the name of th	ne plant with big leave	es near Pond Cottage	?
	Brunnera	Lamb's ears	Gunnera	Elephant's ears
	20 King George   .look at Unruly Rul	III died. How many Ki ers!)	ng Georges have the	re been since?
	Four	Two	Five	Three
8. Which	type of bird wo	uld you <u>not</u> spot at Po	nd Cottage?	
8. Which	<b>type of bird wo</b> Blackbird	ould you <u>not</u> spot at Po Duck	nd Cottage? Vulture	Heron
	Blackbird		Vulture	
	Blackbird	Duck	Vulture	under trees?
9. Ferns	Blackbird s grow on the gro Sunny	Duck	Vulture er trees. What is it like Very dark	Heron  under trees?  Very light

To find the answers see the next page (but don't look before you're done!)



#### **Answer sheet:**

#### **Question & Answer:**

- 1. Tamar
- 2. Moat
- 3. Shark
- 4. Rice
- 5. Bamboo
- 6. Gunnera
- 7. Three
- 8. Vulture
- 9. Shady
- 10. lvy

How many did you get right?



Draw your favourite part of the landscape at Endsleigh.

#### Fact:


The **Tamar Valley** is an A.O.N.B. That means an Area of Outstanding Natural Beauty. The idea is to protect special landscapes for people and wildlife to enjoy. There are over 40 such areas in England, Wales and Northern Ireland.

#### Fact or Fiction?

In Devon, clotted cream is traditionally spread first on a scone, then topped with jam. In Cornwall it's the other way round; jam then cream. How do eat yours?



#### Design your own Red Book pages



Humphry Repton was famous for drawing his garden plans in Red Books. His drawings showed what a place looked like first, and then how he could make it better. They were clever because the 'after' picture was on a flap of paper on top of the 'before'. You could lift the flap to show how your country estate currently looked and then lower the flap to see what it looked like when Humphry had done his work. Here he is at work at our family home, Woburn Abbey.

#### Be a garden designer!

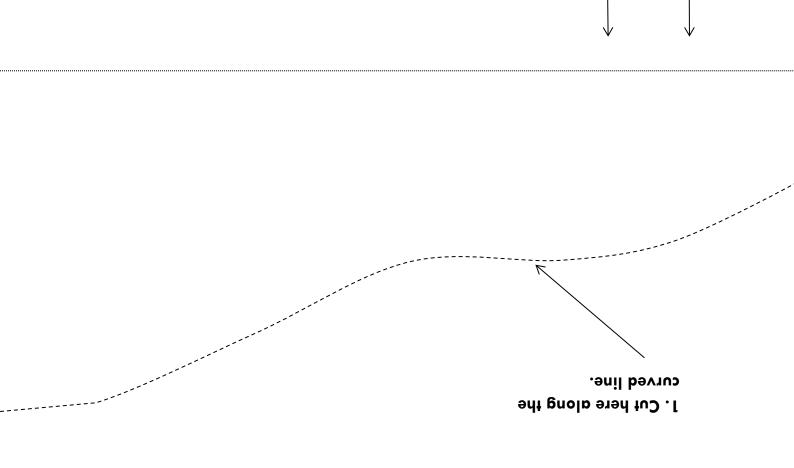
Follow the steps on the next pages to make your own 'before' and 'after' garden design.

,





Draw your 'before' picture in the space above the line. You could put a house near the top of the page with trees around it.



2. Now draw your 'after' design in the space above the line on the right. This is the flap. You might add a pond and some small trees or little buildings. You might make some trees disappear!

3. Fold along the dotted line. You can move the flap to see your 'before' picture underneath!





Write a story Imagine your sister is Lady Louisa. You are staying at Endsleigh for the summer holidays a it's very hot. How do you keep cool? Write a story about your adventures with your broth and sisters. Use the lines below to help keep your writing straight.	



#### Bake some scones for a cream tea

If you haven't ever had a scone you are missing out! Devon and Cornwall are famous for their scones. They are plain cakes that you cut in half and spread clotted cream and jam on each side. This is called a cream tea. Mmmm I could eat scones all day!

Here's a simple recipe for you to try. You might need the help of an adult.

75g of butter 1 large egg

225g of self-raising flour 2 tbsp milk

Pinch of salt Clotted cream

40g caster sugar Jam

Pre-heat the oven: fan 220 °C: 425 °F: Gas 7

- Grease a baking tray.
- Sift flour and salt into bowl. Rub butter into the mixture until it looks like breadcrumbs. Add the sugar.
- Beat the egg and buttermilk together in a separate bowl.
- Add the egg and milk mixture to the flour mixture. Mix it all together with a spoon and then with your hands. This is called dough (say 'doh').
- Put some flour on the work top and then put the ball of dough onto it.
- Roll the dough into a circle (about 2.5cm thick). Then cut out the scones (if you don't have a cutter use a glass, making sure it too gets flour on the rim).
- Put them onto the baking tray and brush them with milk. Bake on the top shelf for 10-12 minutes.
- Let them cool and then serve with lots of clotted cream and jam! Yum!

