

Find out about Paxton Tower's Lodge's past . . .

Croeso! (say cress-oh - that means welcome in Welsh).

My name is Thomas Morgan, but I'm usually called Tom. I'm eleven years old and I'm Welsh and I've lived here all my life. My Dad is the caretaker of Paxton's Tower. Have you been up to see it yet? Here it is:

Can you see people in a horse and cart driving up to it? I bet you just ran up through the gate didn't you?

My Dad looks after the Tower and collects the money from all the people who come from far and wide to visit. It costs 3 pennies (that's old pennies) to go up close and look at the Tower, but in your time, you can go up and see it for free! Dad also has a bit of land to look after and some animals. Mum's busy looking after the house and all my little brothers and sisters! They can be very troublesome. Do you have any brothers or sisters?

Facts:

Memorial: A memorial is a building or a statue designed so that you would remember a person who died whenever you looked at it.

Gothic Revival began in England in the 1740s. It "revived" bits of Gothic architecture that you find in very old cathedrals. Features such as arched or pointed windows, **pinnacles** (small spires) and decorative patterns were popular.

A **folly** is an expensive, fancy building without a real purpose.





The Tower is an amazing building don't you think? It looks like a castle, but really it's a **folly** and it's built in the **gothic revival** style. It was built about 1810, over two hundred years before your time, because Sir William Paxton wanted to build a **memorial** to Admiral Nelson.

Nelson was a British naval commander who was very famous for victories at sea against the French during the Napoleonic wars. He won the Battle of Trafalgar at sea in 1805, but was also killed during the fighting.



Have you seen the view from the Lodge? Well the view from the Tower is even better. Go up and see it for yourself!



I love to run about up there, playing with my brothers and sisters. We play hide and seek and have lots of fun. Dad says that even though Sir William Paxton says he built the Tower to honour Nelson, he also built it for fun too!



Here's Sir William Paxton. He was born in 1745, in Edinburgh. He made lots of money out in India and wanted to **improve** all the land around Middleton Hall where he lived.

He wanted to show how **cultured** (say kul-chured) he was by building a tower because at that time, it was very fashionable to have a tower as a folly or an eyecatcher on your land. A bit like having the latest big fancy car or phone in your time!!

Would you rather have the latest fancy new phone or build an amazing tower like Paxton?

Fact:

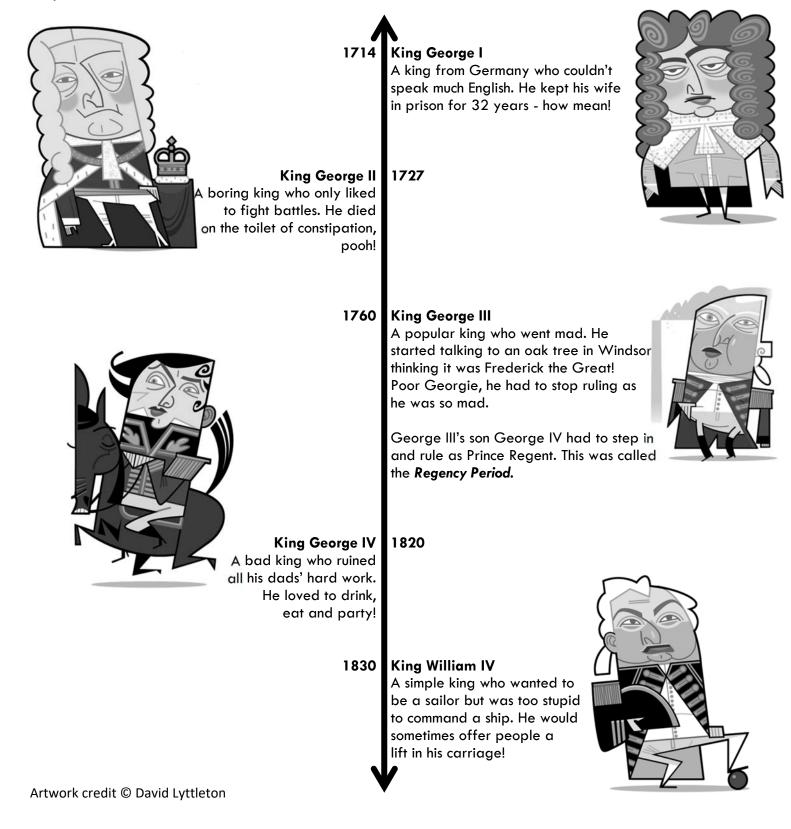
Improve: To improve means to make something better, Paxton wanted to make the land look better and grow more crops.

Cultured: To be cultured means to be a citizen of the world; to know about art and books and have good judgement.

Unruly Rulers

Who were the Georgians?

The **Georgians** were nobles from Germany. George I was King James I's great grandson. So when Queen Anne died with no heirs George became king. They are called **Georgians** because they are all called George (apart from William – but he wasn't meant to be king anyway!) They came from **Hanover** in Germany so this time is called the **Hanoverian** (say 'han-o-ver-ee-an') period.





Meet King George III – who ruled when Paxton's Tower Lodge was built.



Hi Georgie!

So when did you become king?

I became King on 25 October 1760 when I was just 22.

What are you most famous for?

I went mad, don't you know!

What is your favourite thing to do?

I like playing with my youngest children. I had 15 in all!

What is the naughtiest thing you've ever done?

I tried to tax the Americans in the colonies and do you know what? They declared their independence!

De	esign	
What does Paxton's Tower Lodge look like?	Castle Pretty	Tall Folly
Can you walk all the way around it?	Stone	Brick
Can you use any of these words to describe the building? Draw a circle around the ones that do.	' Symmetrical	Home
What do you like most about Paxton's Tower Lodge?	Square	Elegant
	Friendly	Tower

Paxton's Tower Lodge was built between 1810 and 1840 – Paxton's Tower itself was built between 1808 and 1812. The Lodge was built to house the caretaker for the Tower.

This kind of building is what we call a **vernacular** (say ver-nak-u-lar) building, which means that it was built for living in out of materials that could have been found locally.

The Lodge is typical of the kind of cottages that were built in Wales in the 18th and 19th centuries.

The walls have been **limewashed.** This helps protect them from the weather and also keeps the cottage looking neat. Limewash used to be very cheap to put on every few years – that's not so true today!




Fact:

Limewash is a mixture of lime (not the citrus fruit, silly but the stone) and water. It's is a very traditional decorating product which allows the structure to "breathe" – allowing any moisture present to evaporate away rather than be trapped in the wall.



Buildings are quite easy to draw. They are usually made up from lots of geometric shapes, like squares, triangles and circles. Have a go at drawing Paxton's Tower Lodge.





Fact:

Some buildings were built from stone that was dug out of the ground when farmers ploughed the fields, other buildings were made from stone that was quarried and cut into neat shapes and sizes. There are still many stone quarries around the country today, where people get stone out of the ground.

Stone buildings were once cheaper to build than brick ones. Once we could transport bricks up and down the country on the canals and railways, brick buildings become cheaper and more popular – but stone still looked smart! Stone is the solid foundation of the earth. It exists as huge mountains, rocks, stones or small pebbles washed smooth by water. There are lots of different types of stone, with different colours and textures. Some are better to build with than others.



In medieval and Tudor times, stone was taken out of the ground by hand. By the time Paxton's Tower Lodge was built in the 1810s, stone was blasted out of the ground with explosives - like it is today. The one in the picture shows what quarries look like now.



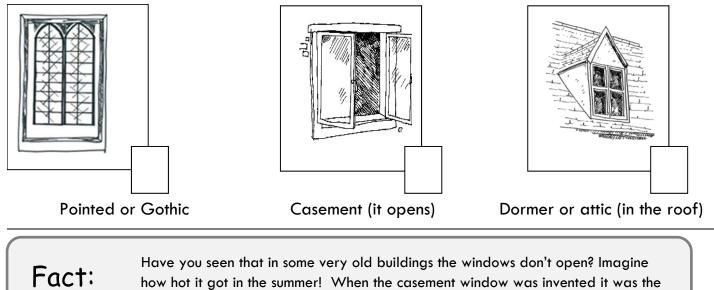
Paxton's Lodge is built of rubblestone, which means the blocks are rough.

People who work with stone are called stonemasons. They build walls, and sometimes carve the stone into shapes or add patterns to its surface. They use a mallet and special tools called chisels to shape the stone. The picture on the left shows a stonemason hard at work.



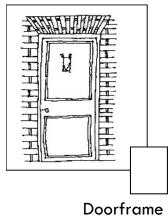


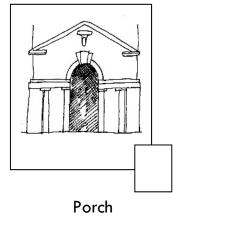
The size and shape of windows tells you a lot about the age and style of the building. What type of windows does Paxton's Tower Lodge have?




first type of window to open.

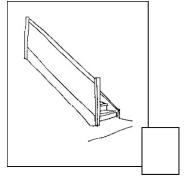
Entrances can be grand or simple. What is the front door of Paxton's Tower Lodge like?



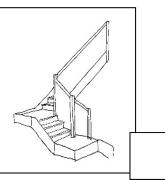




There are many different styles of staircases. Which style is closest to the staircase at Paxton's Tower Lodge?



Straight





Quarter turn

Spiral



Lodge

Go outside and see if you can find where this photo was taken? What can you see hanging on the wall? What do you think the roof is made from?

Yes, you're right, they're both made from slate.





Fact:

Slates are usually used **on roofs** but at Paxton's Tower Lodge they are also hung on the side of the building.

This is to prevent wet and damp from bad weather getting into the building.

There are lots of slate mines in Wales and it was very popular when the cottage was built.

Can you find big pieces of slate on the inside of Paxton's Tower Lodge? **Go back inside the house** and have a look. The second picture on this page might give you a little clue if you get stuck.

Then search over the whole house, and write a list of all the places you can find slate inside and outside Paxton's Tower Lodge:

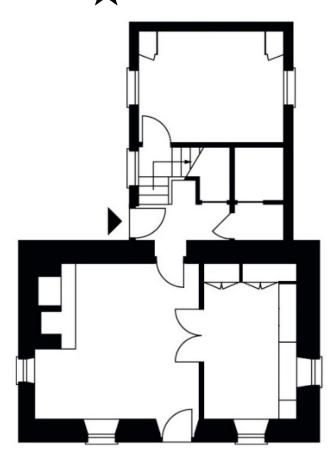
- •
- •
- •
- •

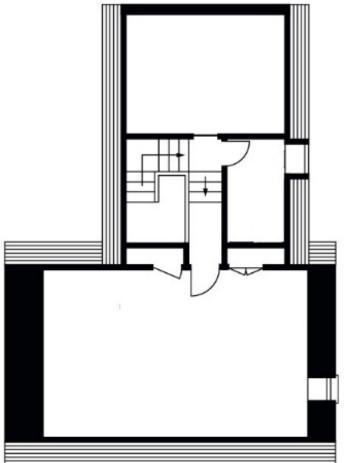
Is there anything else interesting that you've found? Jot some notes about it below.



Living in Paxton's Tower Lodge

The floorplan of a building is a map of the rooms. Paxton's Tower Lodge has two floors. The plan below shows you the shape of each room. Take a walk around and write on the plan what each room is used for. Mark the bedroom you are sleeping in with a star.





First Floor

We use these symbols to show where beds, tables and bathrooms are. Draw the symbols on to the floorplans to show where the furniture is.

Ground Floor





Bed

Rectangular (or a round) table







Bathroom

Cooker

Sofa

Kitchen sink



Can you find an example of each of these things inside Paxton's Tower Lodge?

Describe, or draw the object when you find it.

Your favourite chair	Your favourite window
Draw the pattern of a rug on the floor	In the box below, draw a picture of a view from Paxton's Tower Lodge. Can you see any old or interesting trees? Are there any animals around?



Can you answer these questions correctly?

	's Tower Lodge built?	- 1	-		
To remember Admiral	To build the highest	To make extra rooms	To give workmen		
Nelson.	tower in Wales	for guests.	something to do.		
2. Which of these we	ords could <u>not</u> be used	to describe Paxton's Tov	ver?		
Eye catcher	Tower	Folly	Manor house		
3. What animal will	you definitely <u>not</u> see	near Paxton's Tower Loc	lge?		
Squirrel	Pheasant	Giraffe	Deer		
4. What was the ma	in job of the caretaker	who lived at Paxton's To	ower Lodge?		
To take photos of the	To keep the Tower	To collect the money	To look at the view		
visitors	clean and tidy	from the visitors			
5. Who was on the t	hrone when Paxton's 1	ower Lodge was built?			
Victoria	Henry VII	George III	Elizabeth II		
6. How much did it o	cost to go up and see tl	he Tower when Tom live	d in the Lodge		
30p	3 new pennies	3 pounds	3 old pennies		
7. Which capital city	is Paxton's Tower Lod	ge closest to?			
Cardiff	Edinburgh	London	Belfast		
8 What is the roof o	of Paxton's Tower Lodg	e made of?			
	0				
Rushes	Slates	Grass	Tiles		
		Grass	Tiles		
Rushes 9. What is limewash	1?				
Rushes		Grass A decorative material	Tiles A fruit		
Rushes 9. What is limewash	n ? Bubblebath				

To find the answers skip one page...



Paxton's Tower Lodge Word Search

Now have a go at the word search. Think about different parts of the building. The words to find are at the bottom of the page.

Е	Y	Е	С	А	Т	С	Н	Е	R	S	G	
U	Ρ	Е	G	D	0	L	А	Е	Е	Q	0	
Q	Н	D	Е	Ν	W	Е	Е	L	А	U	Т	
S	Е	0	R	Е	Е	D	А	R	L	Ι	Н	
Е	А	0	Т	L	R	W	Ν	Е	L	R	Ι	
R	S	W	Ν	S	S	К	L	А	W	R	С	
U	А	Ρ	R	0	S	Р	Е	С	Т	Е	Ν	
Т	Ν	S	Т	Ν	L	Т	Е	В	Т	L	Ν	
С	Т	W	0	L	G	Т	Е	0	U	Т	0	
I	L	Е	R	R	А	А	R	Е	W	0	Т	
Р	Е	Ι	Е	Т	Μ	R	Е	L	R	А	Х	
0	Р	۷	S	S	R	С	С	Ι	Т	Т	А	
S	Т	E	L	А	Ι	R	0	Μ	E	Μ	Р	
	PAXTON EYECATCHER TOWER GOTHIC LODGE MEMORIAL		DEER VIEWS			5						
			TOWER GOTHIC			PHEASANT WOOD			D			
			M	EMORI	AL	SQUI	RREL		WALK	S		
	PROSPECT		AT	TIC		WALE	S		LOW			
	NELSON		PIC	CTURE	SQUE	ESTAT	E		BEAMS	5		

How many of these words did you find? Put your score in the box.



Answer sheet:

Quiz answers:

- 1. To remember Admiral Nelson
- 2. Manor house
- 3. Giraffe
- 4. To collect the money from the visitors
- 5. George III
- 6. 3 old pennies
- 7. Cardiff
- 8. Slates
- 9. A decorative material
- 10. Fawn

How many did you get right?




Over the page there is a picture of a pheasant (say fez-ant).

Why not look up the pheasant in the Bird Book in the Landmark bookcase to copy the colours?

Have you seen any pheasants during your stay? The male bird is colourful in order to attract a mate. You might see him surrounded by a group of females which are a dull brown colour.

Pheasant Facts:

Common pheasants are bred to be shot during the shooting season, October 1 to February 1. They were brought to Europe from Asia many centuries ago.





Design your own Tower

When Sir William Paxton built his Tower, it was quite a fashionable thing to do if you had lots of money. Have a go at designing your own tower, you can make it like Paxton's Tower, or you can make it up completely from your own imagination! Be as creative as you want – there are no rules!

Give your tower a name too.



Make some Welsh cakes (Picau ar y maen)

These spiced cakes are also known as bakestones in Wales because they were traditionally cooked on a flat stone over a fire. When spices became available in the 17th century these were added for extra flavour. You can use a frying pan instead of a bakestone! Ask an adult to help you.

Ingredients

225 g self-raising flour
110g g unsalted Welsh butter
1 large egg, beaten
1 tbsp raisins or currants
85 g golden caster sugar
A little milk if needed

Fact:

Picau ar y maen (say 'Pikay air ee mine')

These are traditional Welsh tea cakes popular in Wales for the last 200 years.

• In a large bowl, rub the butter into the flour until it looks like fine

breadcrumbs.

- Add the sugar, dried fruit and then the egg. Mix to combine, and then push together to make a dough. If the mixture feels a little dry, add a little milk.
- Lightly flour your work surface. Roll out the dough until it is about 5mm thick.
 Cut into rounds about 10 cm wide. If you don't have a cookie cutter, use a drinking glass instead.
- Rub a frying pan with a little unsalted butter.
- Place over a low-medium heat, and cook the Welshcakes slowly until golden underneath and slightly puffed.
- Turn them over and cook the other side until golden. They need about 2-3 minutes on each side.
- Remove from the pan and dust with caster sugar while still warm. You can eat them warm or cold, with or without butter on top. Yum!





Make a woodland origami fox

Woodlands have lots of different animals living in them from rabbits, mice and insects to deer, birds and foxes. Have a go at making your own origami fox with the paper on the next sheet.

You will need:

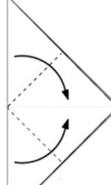
Paper Scissors Colouring pencils

Step One:

Cut the A4 piece of paper into a square. Follow the dotted lines on the sheet on the next page.

Then fold in half one way to make a crease, then open it up and fold it in half the other way. Step two: Fold both sides in to

Fold both sides in to make a diamond shape.



Step four:

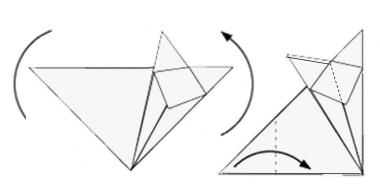
Fold the first flap back a little bit like in the diagram to make a fox ear. Then with the middle flap push it inwards to make a Diamond shape that will be the fox's face. Fact: Origami (say orr-ee-garmi) is the Japanese art of paper folding.

Step three:

Once you have the diamond shape, fold the paper in on itself in half again so that all the flaps are on the outside edge.

Step five:

Turn the paper round s angle. Then fold the oth create the fox's tail. Th the fox's face!



CUT OUT TO MAKE YOUR ORIGAMI FOX

